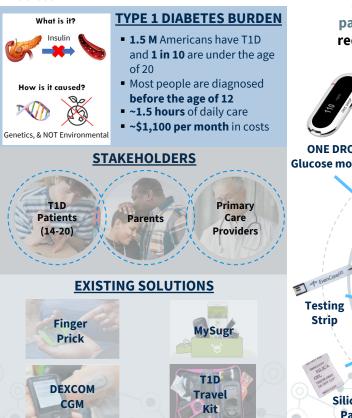
EIH ENGINEERING INNOVATION IN HEALTH

Brendan Ball², Abhay Bohra³, Victoria Eng¹, Annie Garner², Honglam Van³, Soyoung Kang³, Martin Hey-Mogensen⁴, Chien Li⁴, Hannah Sattler⁴, Laura Smith⁴ ¹University of Washington, Foster School of Business ²University of Washington, Department of Chemical Engineering ³University of Washington, Department of Mechanical Engineering ⁴Novo Nordisk



OUR NEEDS STATEMENT

A way for young adults (ages 14-20) recently diagnosed with Type 1 Diabetes (T1D) to passively manage and monitor symptoms to reduce the stress and burden caused by T1D.

110+12 34 1211 Martin Salar ONE DROP App **ONE DROP Glucose monitor** 0 11 FINAL PRODUCT Adhesive Silica Bead Lancets Packets

PROTOTYPES





novo nordisk

CORE FUNCTIONS





Assist passive Alle T1D Management Social

|N|

Beta Watch

e Alleviate Educate on T1D ent Social Burden Management

nt Informed

KEY COMPONENTS

Adhesion to Phone
 Waterproof Seal
 Hinge Design
 Fit of Devices in Case
 Silica Storage



FUTURE STEPS

Optimize dynamics of case
 Consult for manufacturability options
 Continue further user testing





Supplemental Information



Presented by:

Brendan Ball², Abhay Bohra³, Victoria Eng¹, Annie Garner², Honglam Van³ With Novo Nordisk Partners:

Martin Hey-Mogensen⁴, Chien Li⁴, Hannah Sattler⁴, Laura Smith⁴

¹University of Washington, Foster School of Business ²University of Washington, Department of Chemical Engineering ³University of Washington, Department of Mechanical Engineering ⁴Novo Nordisk



Bluetooth Device Candidates



One Drop (\$49.99)



DIABNEXT Gluconext GA1 (\$29.99)





iHeart Smart Wireless (\$29.99)



Contour Next One (\$6.99)



CURO G6s Glucose (\$19.99)









Final Candidates: One Drop & Contour Next One



A) One Drop and B) Contour Next

Table 1. Accuracy comparison between the Contour One and One Drop glucometers

	Glucometer Devices		
Experimental Trials	One Drop Device glucose level (mg/dL)	Contour Next One Device glucose level (mg/dL)	
Trial 1	134	147	
Trial 2	149	135	
Trial 3	152	150	
Average	145±10.913 (95% CI)	144±8.982 (95% CI)	
Standard Deviation	9.643	7.937	





Final Candidates: One Drop & Contour Next One

Features	One Drop Device	Contour Device	Notes
Product Image	mg/dL ONE DROP	\$ 16/2 1/ 18	N/A
Product Cost (USD)	\$49.99	\$6.99	Kit included
Product Dimensions (LxWxH) – (mm)	70 x 30 x 10	97 x 28 x 14.9	N/A
Weight (g)	19.54	37.48	Large Difference





Final Candidates: One Drop & Contour Next One

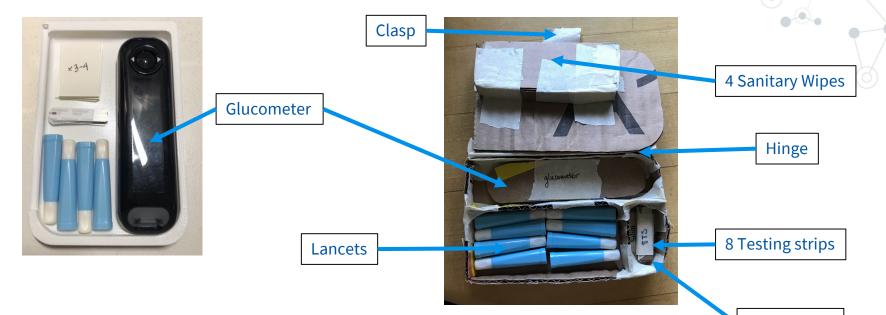
Features	One Drop Device	Contour Device	Notes	
App Store Rating	4.5	3.1	Number of Ratings: One Drop: 18,318 Contour: 803	
Age Requirement	4+	17+	Significant Difference	
App Download Cost	Free	Free	N/A	
Subscription Options	\checkmark	*	N/A	
Delivery Service	\checkmark	*	Different Options	
Health Coach Service	\checkmark	*	\$19.99/mo. access	
Reminders & Data		\checkmark	N/A	



.

Prototype Evaluation: Fit Test





Silica beads





Prototype Evaluation: Silica Bead Test

Goal:

Determine the amount of silica that will be required to sufficiently reduce humidity

Assumptions:

- 1. Silica beads contents optimized by Contour©
- 2. Negligible silica bead loss during extraction



Result: 0.35g silica required per strip





Prototype Evaluation: Humidity Testing

Goal:

Determine optimal seal for humidity and water resistance

Seals Tested:



Test for Humidity in Air



The control strip from the supply – used for reference
 The strip that was left inside the silica bead container
 The strip left in direct contact with the surrounding air
 The strip inside the Tic Tac container and 5) Ice Breaker

12hr duration

Test for Water Resistance

5 sec. duration



(left strip) that is exposed to water, whereas (right strip) is not exposed to any sources of water.




1) The control strip from the supply – used for reference 2) The Ice Breaker container exposed to water leakages 3) The TiC Tac container resistant to any water exposure 4) The silica bead container resisting any water exposure

Result:

Tic Tac container had the best seal, will be explored further



Prototype Evaluation: "Everyday Use"



The control strip (left) vs. the Tic Tac strip (right)

Tic Tac container on one person for 12-hours Opened 10 times a day (Repeated by 5 users 3 days each)

Result:

Tic Tac container as *interference* fit is appropriate for daily use, will be further tested



(left) Control strip (middle) Tic Tac container (right) Exposure to humid air

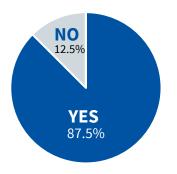
Next to shower curtain for 10 minutes (Repeated 5 times)



Survey Results

Do you use a finger prick glucose monitor?

Are you aware of health monitoring apps such as MySugr, Apple Health, MyPlate, etc.?



N= 16, responses still coming in **NO** 12.5% **YES** 31.3% **Somewhat** 54.3%

- Yes, I use it sometimes
- No, used to use it but don't currently
- Yes, it is my primary device
- No, I have never used it

- Yes, I have heard of them and am aware of some of the functions they may include
- Yes, I have heard of them but don't know much else about them
- No, I have never heard of them



Result:


- Majority of patients use a finger prick glucose monitor
- Education of T1D apps is needed



Initial Seal Prototype



Excess Material



Lid

design



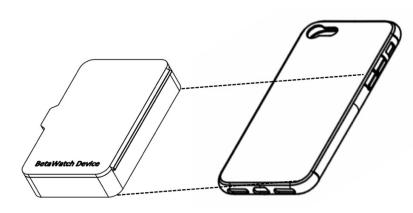
Fit of Lid to Container

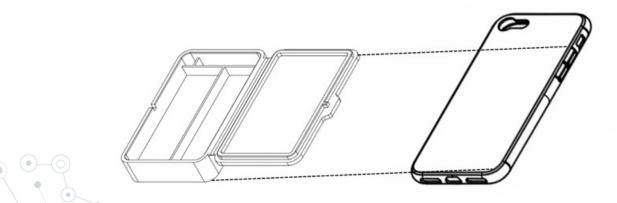
Result:

- Snap seal was achieved
- Further Humidity testing will be done
- Further materials research will be done



CAD Design



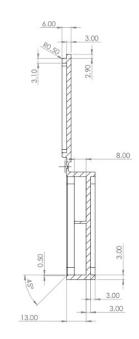


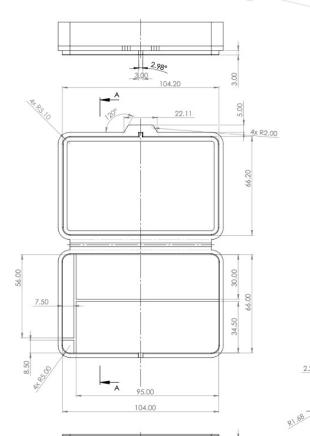
00



CAD Design

•





•

B

2.20

1.10







UNIVERSITY of WASHINGTON

Top View









Side Views







Integration with Phone









Previous Prototype









Supplemental Mobile Apps

App Name	Description	Assist Passive Management	Enable Parent Communication	Patient Education	Age Range
My Sugr	Glucose tracking app, pairs with glucometer	~	\checkmark	~	All Ages
Beyond Type 1	Community based app centered around discussion of different topics in diabetes managem ent	~		~	14+
One Drop	Glucose tracking and health coaching app	 Image: A second s	\checkmark	~	4+